



ATTO /ATTO

SPORT Armrests

Essentials

Pouch

Cane / Crutches

Holders

**TECHNICAL** 

**STORAGE** 

Seat cushion



leather



Luxury Swivel Seat Leather



Seat & Cushion Support Belt



Luxury Orthopedic Backrest



Flight Kit



Oxygen Bottle Holder & Case

Cable kit





ATTO Accessories are created specifically to enhance, support and work with the ATTO mobility scootesr in all user modes; while driving, while wheeling along as trolley and when folded for storage or transportation.

Front & rear basket



Holder



Mobile Phone



Rear Light Lifting Handle



Carryall

& Cushion leather

ATTO Left Hand Throttle Kit



Pet Carrier &

Cushion Black

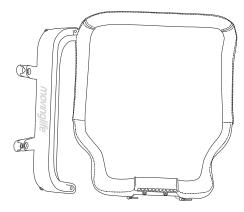
Standard Flight Battery



Launch – H2 2023 Long distance battery – not flight approved

## How to Use LUXURY ORTHOPEDIC BACKREST LEATHER

## The kit includes:



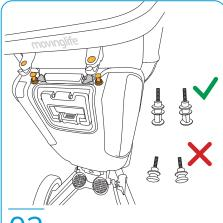


- 1. Orthopedic backrest and adaptor
- 2. Screw kit: 1 X Hex key 4 X M5 screws 2 X long knobs



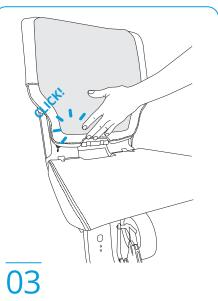
## 01

First, you need to connect the two parts of the orthopedic backrest to each other, with the help of the Hex Key you received with the kit.

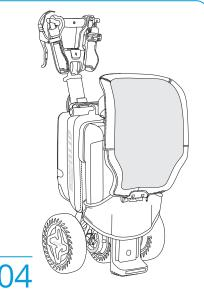


02

Unscrew the SHORT plastic knobs attached to the back. Replace them with the LONG knobs provided in the box. Then, place the holes of the orthopedic backrest over the knobs and make sure it sits firmly in place.



Fasten the lower part of the orthopedic back to the lower part of the chair, by pressing.



Folded mode: attach the orthopedic back to the back of the scooter back, with the long knobs.