

SEATING & SUPPORT



ATTO /ATTO SPORT Armrests



Seat cushion



Seat cushion leather



Luxury Swivel Seat Leather



Seat & Cushion Support Belt



Luxury Orthopedic Backrest

STORAGE



Essentials Pouch



Front & rear basket



Carryall & Cushion



Carryall & Cushion leather



Pet Carrier & Cushion Black



Flight Kit



Oxygen Bottle Holder & Case

TECHNICAL



Cane / Crutches Holders



Mobile Phone Holder



Rear Light Lifting Handle



ATTO Left Hand Throttle Kit



Standard Flight Battery



Launch – H2 2023 Long distance battery – not flight

approved



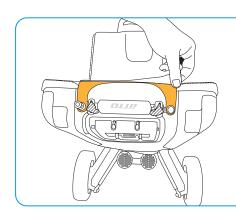
Cable kit

ATTO Accessories are created specifically to enhance, support and work with the ATTO mobility scootesr in all user modes; while driving, while wheeling along as trolley and when folded for storage or transportation.

SCAN TO LEARN HOW TO COMBINE OUR ACCESSORIES

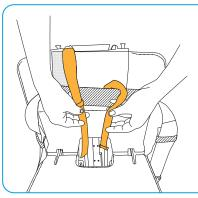


How to Use SEAT & CUSHION SUPPORT BELT



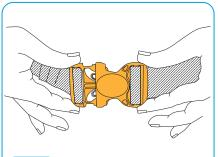
01

Insert the belt's loop under the lift handle and screw the knobs back



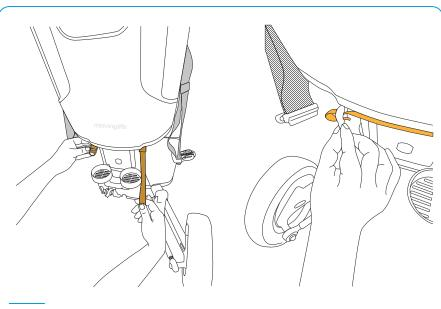
02

Pass the straps through the gap in the seat to the back of the ATTO



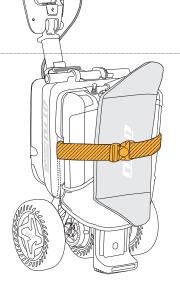
04

Tighten the support belt around you



03

Connect the straps together by passing a strap through a loop



05

While folding the scooter, separate the cushion from the supporting belt, and fasten it to the back of the scooter with the help of the outer strap